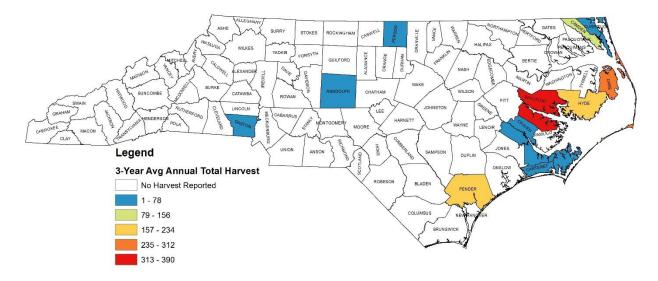
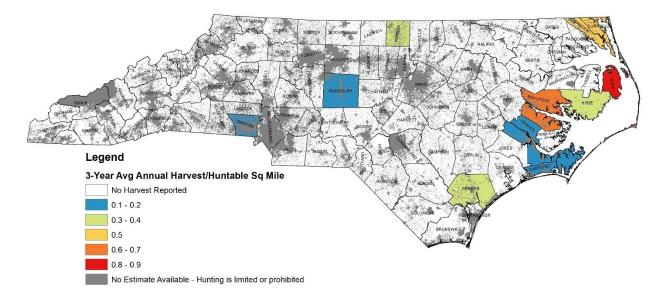
<u>Common Snipe Hunting and Harvest Total Annual Estimates, 2016-2019</u>. County estimates derived from 3-year average (2016, 2018, and 2019 seasons) annual North Carolina Hunter Harvest Surveys.

Common Snipe - Hunting Harvest

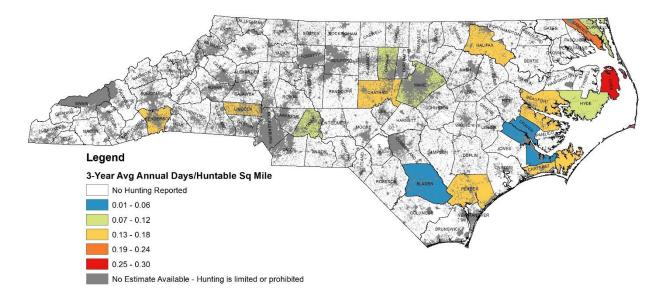


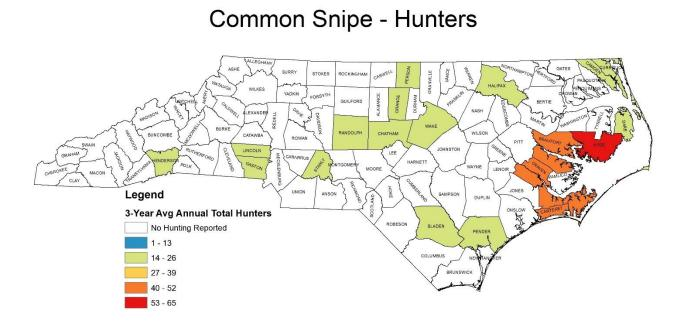
Common Snipe - Harvest Per Huntable Sq. Mile



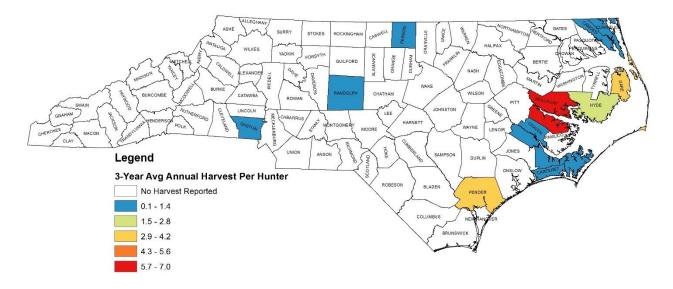


Common Snipe - Hunting Days Per Huntable Sq. Mile





Common Snipe - Harvest Per Hunter



Common Snipe - Hunting Days Per Hunter ASHE SURRY STOKES ROCKINGHA WILKES YADKIN FORSYTH GUILFORD ALAMA VCE RANDOLPH MILSON CATA JOHNSTON LEE HARNETT HOKE UNION Legend ANSON DUPLIN 3-Year Avg Annual Days Per Hunter ROBESON No Hunting Reported 0.1 - 0.4 0.5 - 0.8 0.9 - 1.2 1.3 - 1.6 1.7 - 2.0

Common Snipe - Harvest Per Hunting Day

